




## Module Edit 3D



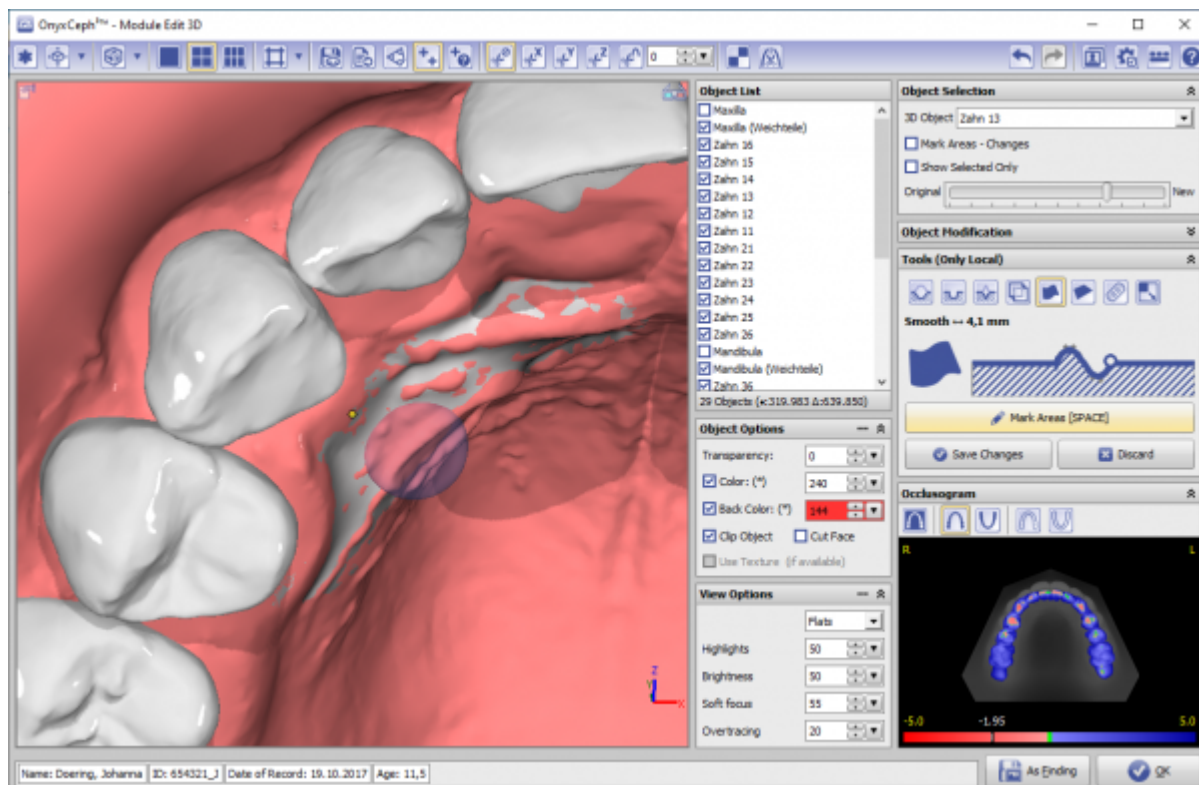
Program version	BASIC	2D PRO	3D PRO	LAB	OMS
Availability					

Module Edit 3D module is used to edit / manipulate 3D data sets by applying different processing algorithms. The result of the processing must be saved as a copy of the results for further use.

### First Steps

1. Select object to be modified
2. Select tool
3. Apply operation
4. Save modified finding

### Module user interface



## Links



From:

<http://onyxwiki.net/> - [OnyxCeph<sup>3</sup>™ Wiki]

Permanent link:

[http://onyxwiki.net/doku.php?id=en:edit\\_3d&rev=1586010901](http://onyxwiki.net/doku.php?id=en:edit_3d&rev=1586010901)

Last update: **2020/04/04 16:35**

