

## Module Approval 3D



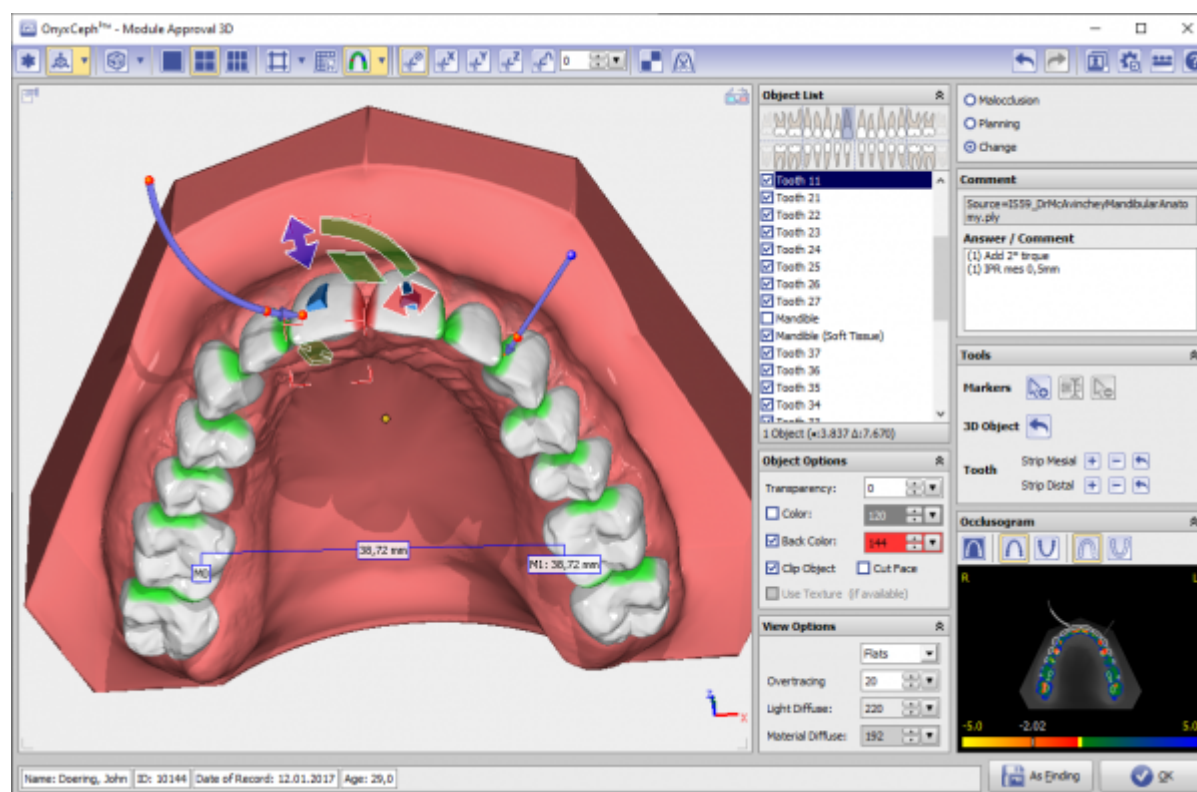
Program version	BASIC	2D PRO	3D PRO	LAB	OMS
Availability					

Module Approval enables to check or approve planning performed by service providers and transmitted by container, as well as to modify and apply change requests.




### First Steps

1. Open module with planning finding
2. Perform modifications on copy
3. Add markers
4. Add comments
5. Save results as finding / resend by container

### Module user interface



Links

	
	
	<a href="#">Case Approval</a>

From:

<http://onyxwiki.net/> - **[OnyxCeph<sup>3</sup>™ Wiki]**

Permanent link:

[http://onyxwiki.net/doku.php?id=en:approval\\_3d&rev=1589191680](http://onyxwiki.net/doku.php?id=en:approval_3d&rev=1589191680)

Last update:

**2020/05/11 12:08**

